

# DH-PFS3106-4ET-60

4-Port PoE Switch (Unmanaged)



As an access layer PoE switch, DH-PFS3106-4ET-60 supports simultaneous access to maximum four cameras, and is applicable for outdoor monitoring scenes such as scenic spots, road junctions, coal mines and substations.

## System Overview

The device supports access to four 100 Mbps PoE Ethernet ports, one independent gigabit Ethernet port or one gigabit optical port, providing quasi-industrial quality assurance while meeting the requirements of various access scenes.

# Functions

#### **Rich Port Types**

Four 10/100 Mbps Base-T PoE Ethernet ports; one 10/100/1000 Mbps Base-T Ethernet ports; one 100/1000 Mbps Base-X optical port.

#### Wide Operating Temperature

The device can work in environment temperature ranging from -30 °C to +65 °C (-22 °F to +149 °F).

#### **Dual Power Backup**

The device supports dual power backup.

#### Intelligent PoE

The switch features intelligent PoE power consumption management to help keep the power and data flowing, even when the switch experiences a power fault. Intelligent PoE monitors the power consumption of the connected devices, and in the event of large power fluctuations, the switch shuts down one port at a time rather than shutting down all ports. Unlike typical switches that shut down all ports as once, this switch shuts down the highest number port first, then the next highest number until the switch detects the power consumption is below the PoE budget.

- Eight-Pin assignment PoE power supply
- Intelligent PoE
- Hi-PoE 60 W (Orange Port)
- PoE watchdog
- 250 m long distance PoE transmission
- Wide operating temperature: -30 °C to +65 °C (-22 °F to +149 °F)



#### Hi-PoE 60W

Besides IEEE802.3af and IEEE802.3at, orange port also supports max. 60W output.

#### PoE Watchdog

The switch employs an innovative PoE watchdog function that automatically detects a network port failure and restarts network communication on the port. This functionality avoids manual maintenance and network restarts, saving time and reducing costs.

#### Long Distance PoE

Long-distance PoE transmission extends the maximum transmission distance to 250 m (from 100 m), but reduces transmission speed to a maximum of 10 Mbps (from 1000 Mbps).

#### **Eight-PIN Assignment PoE Power Supply**

The Eight-PIN Ethernet port supports power supply, to enhance front-end and rear-end compatibility. Reduce cable loss and promote loading capacity.

#### Scene

Applicable for outdoor monitoring scenes such as scenic spots, road junctions, coal mines and substations.



# **Technical Specification**

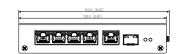
•	
Hardware	
Ethernet Port	4
Optical Port	1
Ethernet Port Speed	100 Mbps
Data Transmission Port	Port 1–4: 4 × RJ-45 10/100 Mbps (PoE) Port 5: 1 × RJ-45 10/100/1000 Mbps (Uplink) Port 6: 1 × SFP 100/1000 Mbps (Uplink)
Power Supply	53 VDC
Operaing Temperature	-30 °C to +65 °C (-22 °F to +149 °F)
Operating Humidity	5%–95% (RH)
Storage Temperature	−30 °C to +70 °C (−22 °F to +158 °F)
Storage Humidity	5%–95% (RH)
Power Consumption	Idling: 2.5 W Full load: 60 W
Performance	
Capacity	6.80 Gbps
Packet Forwarding Rate	3.57 Mpps
Packet Buffer Memory	1 Mbit
MAC Table Size	8K
Communication Standard	IEEE802.3; IEEE802.3u; IEEE802.3X; IEEE 802.3ab; IEEE 802.3z
PoE	
PoE Standard	IEEE802.3af; IEEE802.3at; Hi-PoE
PoE Power	60 W
Power Consumption Management	Yes
PoE Pin Assignment	PoE/Hi-PoE: 1, 2, 4, 5 (V+), 3, 6, 7, 8 (V-)
Long Distance PoE	250 m long distance PoE transmission
General	
Statics Protection	Air discharge: 15 kV Contact discharge: 8 kV
Thunder-proof	Common mode: 4 kV Differential mode: 2 kV
Net Weight	0.45 kg (0.99 lb)
Gross Weight	1.10 kg (2.43 lb)
Product Dimensions	150 mm × 100 mm × 30 mm (5.91" × 3.94" × 1.18") (L × W × H)
Packing Dimensions	Packing box: 270 mm × 240 mm × 75 mm (10.63" × 9.45" × 2.95") (L × W × H) Protective box: 544 mm × 253 mm × 331 mm (21.42" × 9.96" × 13.03") (L × W × H)


Transmission Performance:									
Switch power supply voltage 53 V. CAT5E/CAT6. Max. DC resistance < 10Ω/100 m									
Cable (m)	Load Capacity (W)	Bandwidth (Mbps)							
IEEE802.3bt 90 W									
100	71.3	100							
150	62	10							
200	51	10							
250	40	10							
Hi-PoE 60 W									
100	53	100							
150	50	10							
200	47	10							
250	37	10							
IEEE802.3at 30 W									
100	25.5	100							
150	25.5	10							
200	25.5	10							
250	25.5	10							


Note: Data from this table was collected by Dahua test lab and is for reference only . If there is inconsistency between field application and the table, the field result shall prevail.

## Dimensions (mm[inch])









$\square \land \checkmark$





**Rear Panel** 

	ſ			0			10/100/1000	PWR Link/Act	nye
0	<u> </u>	Ν	ω	4	P-T + POE	Сл	Base-T	Base-X	Ø



Rev 002.000

